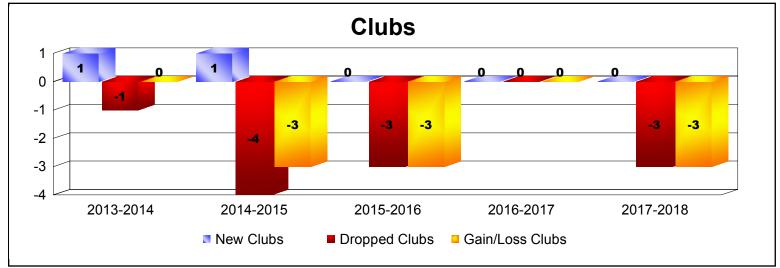
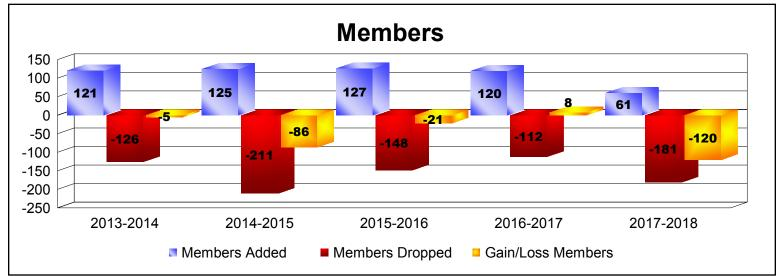
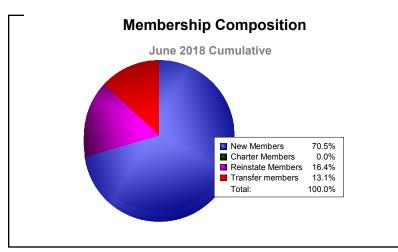
District 1 F

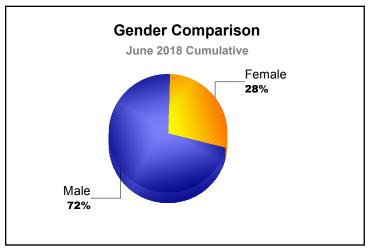
As of June 2018 Cumulative

Year	New Clubs	Dropped Clubs	Gain/ Loss Clubs	New Members	Charter Members	Reinstate Members	Transfer Members	Total Member Added	Total Members Dropped	Gain/ Loss Members
2013-2014	1	-1	0	93	22	3	3	121	-126	-5
2014-2015	1	-4	-3	92	20	12	1	125	-211	-86
2015-2016	0	-3	-3	98	7	14	8	127	-148	-21
2016-2017	0	0	0	114	0	3	3	120	-112	8
2017-2018	0	-3	-3	43	0	10	8	61	-181	-120
Average	0	-2	-2	88	10	8	5	111	-156	-45









MBR0065 Page 1 of 1 8/27/2018 9:20:46AM